

HUMAN SKIN

Elastin is responsible for the elasticity in many tissues and organs that make up the human body, including the skin, lungs and in blood vessels. Elastin gives the skin a rubber-like property, enabling it to return to its original shape after being pinched, poked, stretched and contracted.





FLEA LEGS

Resilin is an elastomer found in many insects including fleas. It has high extensibility and offers a very efficient means of storing energy. The resin pad in the legs of fleas is squeezed as the legs move, causing energy to be stored like a spring. When all of that stored energy is released, the flea is catapulted into the air in under 1 millisecond.



Morphino

MOLLUSC HINGE



MOLLUSC HINGE

The hinge ligament of molluscs is made from abductin, that opposes the adductor muscles, causing rapid opening and closing of the shell. Molluscs can open and close their valves about four times per second, enabling them to swim away from slow moving predators such as starfish.




SPIDER SILK Stretches to support spider and capture prey

SPIDER SILK

Spider silk is one of the strongest materials known to man, yet some silks can stretch up to 5x their original length before breaking. Spiders use their silk for creating webs, wrapping prey, protecting offspring and as a roping line to quickly evade predators. When exposed to water, dragline silk undergoes super-contraction, shrinking by up to 50% in length.



Morphino




COW UDDER

The skin covering cow udders has auxetic properties. It behaves like a knitted fabric and can exhibit negative Poisson's ratios (i.e. the material gets fatter when it is stretched) with very little force. This happens when the internal volume of the cow teat changes, i.e. when it is full of milk and is being suckled or milked.




Morphino



PORCUPINEFISH

When the Porcupinefish feels threatened, it inflates its body up to three times its original volume by swallowing water. When inflated, the collagen structure in the skin becomes stiff, providing a rigid structure to support the spines and to defend off potential predators.






FEMALE CANE TOAD The female cane toad inflates is body to thwart successful takeovers from rival males. By increasing its body size, the male toad is

vers from rival males. By increasing its body size, the male toad is prevented from grasping the female around the back and attempting a forced mating.






FRIGATEBIRD

When the Frigatebird wants to mate, it inflates a bright red gular pouch under its head as a display of courtship. This also enables the male birds to give a variety of calls such as drumming, reeling and purring in order to attract female mates.

Morphino



WALRUS

When a walrus is ready to sleep, it inflates its neck by directing air into chambers in its throat called pharyngeal pouches. These pouches act as a natural pillow/floatation device and help keep its head above water.

Morphino

LADYBIRD WINGS



LADYBIRD WINGS

Ladybirds and other beetles have the ability to fold and unfold their wings in a fraction of a second transforming them from a walking insect to a flying one. The wings have an origami-style crease pattern that enables folding, and the veins have a curved shape that enables the hind wing to be rigid when extended but also stable when bent and folded for storage.



Morphino




BAT WINGS

The folding and extension of the wings of bats during flight is made possible by a highly anisotropic membrane containing tiny muscles that control the membrane tension. The wing is manoeuvred skeletally through a series of flexible bones with independently controllable joints. This enables the bats to have a high degree of control of their wing during flight.



Morphino




PEACOCK TRAIN

The male Indian Peafowl, or peacock, is predominantly blue with with a long train made up of elongated upper-tail covert feathers which bear colourful eyespots. These stiff feathers are unfolded and raised into a fan and quivered in a display during courtship.




Morphino



HORNBEAM LEAF

The hornbeam leaf has a regular, corrugated Miura-ori folding pattern than enables it to unfold as it emerges from the bud. The pattern allows extension in two perpendicular directions at the same time. The greater the angle of corrugation, the more compactly the leaf can be stored but the longer it takes to unfold.





ICE PLANT

The seed capsule valves of the desert ice plant, Delosperma nakurense, fold and unfold through water-actuation in order to prevent premature seed dispersion. This is enabled by anisotropic swelling deformations (directional -dependent shape-change) that is transferred to larger-scale movements through the plant's hierarchical organisation.



Morphino



PINE CONE

Pine cones open when dried and close when wetted, i.e. as a result of changes in the humidity of the environment, to prevent premature dispersion of seeds. The stiff inner fibrous cells and humidityresponsive outer amorphous cells gives rise to anisotropic movement of the pine cone due to different temperature responses of the cell layers.




TREE BRANCHES



TREE BRANCHES

Wood is a natural material that is inherently anisotropic (i.e. different internal structure in different directions). By controlling the direction of the fibres that make up the branches, the tree and its branches are able to remain stiff and upright, yet flex and bend in the wind.





THREE-BANDED ARMADILLO

The three-banded armadillo is one of the very few species of armadillo that rolls itself into a ball when threatened. It's outer shell is made up of bony scales which act as an impenetrable armour. This armadillo also has another defense mechanism; it leaves a small gap in its rolled up shape, enabling the shell to slam shut when a predator tries to reach inside.



Morphino



GOLDEN WHEEL SPIDER

These spiders begin running, after which they flip their body sideways, curl their legs into semicircles and rotate down smooth sand dunes at speeds of 0.5 - 1.5 metres per second. This wheeling movement enables the spiders to escape predatory wasps by blurring their outline.




Rolls away from predators



MOTHER-OF-PEARL MOTH CATERPILLAR

The larvae of the mother-of-pearl moth lacks the protective hairs of normal caterpillars. Instead, it can coil itself into a ball within 60ms and freewheel itself backwards away from danger using a series of impulses.




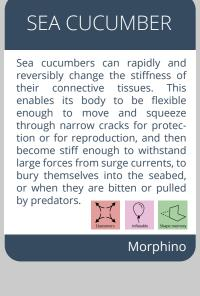


BUTTERFLY PROBOSCIS

The proboscis of butterflies and moths is stored in a spiralled coil underneath the head of the insect. For feeding, the insect uncoils the proboscis, just like a carpenters measuring tape, and draws nectar through the tube. The proboscis is then coiled again for storage.







STARFISH




STARFISH

Starfish have hydrostatic skeletons; i.e. skeletons that are flexible and supported by fluid pressure. The fluid is incompressible and the muscles act against this fluid to exert a force. Using this mechanism, the starfish are able to change the stiffness of their arms to flex for movement and stiffen for prizing open a clam for feeding.




Morphino



OCTOPUS ARMS

An octopus arm can stretch more than twice its original length, twist and curl, enabling it to reach into small crevasses to forage for and capture food. It is a muscular hydrostat made up of a very similar structure to that of the human tongue.





CUTTLEFISH SKIN

Cuttlefish have the ability to not only change their colour, but also change the texture of their skin, in order to camouflage themselves and disguise their true outline. Similar to the octopus arm, the papillae (skin folds) on its body are muscular hydrostats and the cuttlefish can control their shape and degree of expression.



Morphino




VENUS FLYTRAP

The Venus flytrap exhibits one of the fastest movements in plants. When the hairs on its lobes are triggered, the trap snaps shut in approximately 100ms. This rapid closure is actively controlled by the plant and is a result of snap-buckling instability.








BLADDERWORT

Bladderwort plants have underwater stems with small, carnivorous bladders attached. The bladders are hollow with a trap door that remains closed. The lack of water in the bladder causes a region of low pressure. When a small insect triggers the bristles that protrude from the trap door, the door suddenly opens inwards and a rapid inflow of water sucks the insect inside.



Morphino



BITTERCRESS SILIQUES

Bittercress siliques use a ballistic seed dispersal mechanism to catapult their seeds into the air, up to 5 meters in height. A change in shape and thickness of the wall of causes the siliquae valves to rapidly coil outwards forcing the fruit to expell the seeds out into the atmosphere in only a few milliseconds.





WHEAT AWNS

The dispersal unit of wild wheat has two pronounced awns that are able to propel the seeds into the ground, increasing their chance of survival. During the day when it is dry, the two awns bend outwards and during the night when it is damp, they bend towards each other; the resulting drill-like movement pushes the seed into the ground.



_




SENSITIVE PLANT

When touched, the leaves of the Sensitive Mimosa rapidly fold and the stem drops. It is theorised that by folding, the plant appears smaller, deterring plant-eating species. The plant also exhibits this behaviour at night, when exposed to excessive heat and rain, to protect itself. Folding takes between 4-5s, whilst unfolding can take anywhere up to 10 mins.



Morphino



CUCUMBER TENDRIL

A cucumber tendril begins as a straight stem which elongates until it finds something to attach to. The tendril then coils and winds at each end in opposite directions, joined by a 'perversion' at the centre. This forms a helical spring which is soft when pulled gently and stiff when pulled strongly, enabling the plant to lift itself up and reach sunlight.

